Near-infrared imaging survey of faint companions around young dwarfs in the Pleiades cluster

Yoichi Itoh¹, Yumiko Oasa², Hitoshi Funayama¹, Masahiko Hayashi^{3,4}, Misato Fukagawa⁵, Toshio Hashiguchi¹ and Thayne Currie⁶

- ¹ Graduate School of Science, Kobe University, 1-1 Rokkodai, Nada-ku, Kobe 657–8501, Japan; *yitoh@kobe-u.ac.jp*
- ² Faculty of Education, Saitama University, 255 Shimo-Okubo, Sakura-ku, Saitama 338–8570, Japan
- ³ Subaru Telescope, 650 North A'ohoku Place, Hilo, Hawaii 96720, USA
- ⁴ School of Mathematical and Physical Science, Graduate University for Advanced Studies (Sokendai), 2–21–1 Osawa, Mitaka, Tokyo 181–8588, Japan
- Graduate School of Science, Osaka University, Machikaneyama, Toyonaka, Osaka 560–0043, Japan
- ⁶ NASA-Goddard Space Flight Center, Greenbelt, Maryland 20771, USA

Received 2010 July 21; accepted 2010 October 21

Abstract We conducted a near-infrared imaging survey of 11 young dwarfs in the Pleiades cluster using the Subaru Telescope and the near-infrared coronagraph imager. We found ten faint point sources, with magnitudes as faint as 20 mag in the K-band, with around seven dwarfs. Comparison with the Spitzer archive images revealed that a pair of the faint sources around V 1171 Tau is very red in infrared wavelengths, which indicates very low-mass young stellar objects. However, the results of our follow-up proper motion measurements implied that the central star and the faint sources do not share common proper motions, suggesting that they are not physically associated.

Key words: planetary systems: formation — techniques: high angular resolution

1 INTRODUCTION

Extrasolar planet searches have located about 300 planet candidates. Their physical characteristics significantly differ from those in our Solar system. Many systems have gas giants orbiting close to their central stars; in other cases, planetary orbits are highly eccentric. The current sample of extrasolar planets, however, is biased toward planets with small orbital radii: more than half have semimajor axes smaller than 1 AU. This stems from using detection methods that possess increased sensitivity to objects orbiting closer to the central stars. A comprehensive view of extrasolar planetary systems, including bodies with large orbital radii, has yet to be completed.

Direct imaging of extrasolar planets is more sensitive to planets with larger orbital radii. The dynamic range of imaging required to detect a gas giant planet is extremely high: 10⁹ for Jupiter against the Sun in the optical and near-infrared wavelengths. This range, however, is significantly reduced

if a planetary system is young. Such young systems are located relatively far away (\sim 100 pc) compared to the more evolved stars in the solar neighborhood (\sim 10 pc). These young systems are still detectable with an 8–10 m class telescope combined with an adaptive optics (AO) system, provided the orbital radii are larger than several tens of AU. In fact, detections of marginal planet candidates or planet-brown dwarf boundary-mass objects were reported in some favorable cases (e.g., DH Tau, Itoh et al. 2005; 2M1207, Chauvin et al. 2005a; GQ Lup, Neuhäuser et al. 2005; AB Pic, Chauvin et al. 2005b; CHXR 73, Luhman et al. 2006; RXS J160929.1–210524, Lafreniére et al. 2008). In addition, very recently Marois et al. (2008) and Kalas et al. (2008) separately obtained direct images of extrasolar planets around young A-type stars, HR 8799 and Fomalhaut.

In this paper, we present the results of a near-infrared imaging survey of faint companions around 11 young dwarfs in the Pleiades cluster. The age of the Pleiades is 115 Myr (Basri et al. 1996); thus planets, as well as stars, are expected to be in the bright contraction phase.

2 OBSERVATIONS AND DATA REDUCTION

We selected single stars as targets, since the region in which a planet can survive is restricted in a multiple-star system (Holman & Wiegert 1999). We chose objects that were confirmed to be single stars by at least two of the following methods: 1) adaptive optics observations (Bouvier et al. 1997), 2) Doppler shift measurements (Mermilliod et al. 1992), and 3) photometric measurements (Kaehler 1999). We then checked membership probability and only used candidates whose probability was greater than 70% based on proper-motion measurements (Schilbach et al. 1995; Deacon & Hambl 2004).

K (mag)Integration (s, coadd, frame) HIIOther Name Mask Diameter (") 405 HD 23269 8.51 $10 \times 1 \times 4$ none 996 HD 282963 8.92 $10\times1\times25$ 0.6 1015 HD 282952 8.99 0.6 $10 \times 1 \times 38$ 1032 V1171 Tau 9.16 0.6 $10 \times 1 \times 25$ HD 282954 8.76 1101 0.6 $10 \times 1 \times 25$ 1139 HD 23513 8.24 none $10\times1\times34$ 1514 HD 282967 8.95 0.6 $10 \times 1 \times 25$ 2462 9.60 0.6 $10\times1\times25$ 2506 BD +22574 8.80 $10 \times 1 \times 25$ 0.6 Mask Diameter (") HIIOther Name H (mag) Integration (s, coadd, frame) 253 BD +24541 9.12 0.6 $10 \times 3 \times 24$ 9.51 296 V966 Tau 0.6 $10 \times 3 \times 24$ 1032 V1171 Tau 9.27 0.6 $10\times3\times24$ 2462 9.70 0.6 $10 \times 3 \times 18$

Table 1 Observation Log

The H-band observations were conducted on 2004 December 28 and the K-band imaging on 2005 November 17 (Table 1). The near-infrared coronagraph camera CIAO (Tamura et al. 2000; Murakawa et al. 2004) mounted on the Subaru Telescope was combined with the 36-actuator AO system (Takami et al. 2004). CIAO is equipped with a 1024×1024 InSb Alladin II detector with a spatial scale of 0.0213'' pixel $^{-1}$. The spatial resolution provided by the AO system was 0.1'' - 0.2'' (FWHM) depending on the natural seeing of 0.5'' to 1''at the time of observations. The single stars themselves were used as the AO reference stars. Most single stars were occulted by a 0.6''-diameter mask constructed with a sapphire substrate coated with chromium, which provided a transmittance of a few tenths of a percent. This allowed us to measure accurate positions for the occulted stars.

We used a traditional circular Lyot stop with an 80% diameter of the pupil. Due to instrument problems, background noise was extremely large during the H-band observations. During the K-band observations, occasional clouds appeared and the seeing was poor. For each object, the telescope pointing was finely adjusted so that the target star was placed at the center of the occulting mask. Each exposure time was 10 s, and the total integration time varied from 40 s to 720 s, depending on the brightness of the central star and the weather conditions. After several frames were taken, both the telescope and the occulting mask were dithered by $\sim 1''$. Then, the same target was again placed at the center of the occulting mask, and additional frames were acquired. Faint standard stars (FSs; Hawarden et al. 2001) were observed for photometric calibration. Dark frames and dome flats with incandescent lamps were taken at the end of each night.

The follow-up imaging observation of V 1171 Tau was conducted on 2009 August 15. We used the IRCS instrument combined with the new AO 188 instrument. We did not use any occulting mask. The observations were taken in the K-band. Fifteen frames were obtained with 0.5 s integration time and 25 frames with 10 s integration time. The FWHM of the point spread functions (PSFs) was 0.08''.

The Image Reduction and Analysis Facility (IRAF) was used for data reduction. After a dark frame was subtracted from each object frame, each object frame was divided by the dome flat, and hot and bad pixels were removed. In addition to the standard data reduction process described above, we applied the following method to detect faint companions around the central bright stars: we removed the halo of the central star in each frame by subtracting the median-filtered image of the object itself, rather than subtracting separate images of a PSF reference star, since we were interested in "point-like sources." We created the median-filtered image using the FRMEDIAN task, which produces a circular median-filtered image. A large-radius median filter conserves the flux of a faint point source, but weakly suppresses the halo of the bright central star. We set the radius of the median window to twice the FWHM of the point source in the image. The peak position of the central star moved slightly on the detector during the observations. This was due to the difference in atmospheric dispersion between the infrared wavelength, at which the images were taken, and the optical wavelength, in which the wavefront sensing was applied. We compensated for this effect by shifting the image frame so that the peak position of the central star coincided with the frame center, after the peak position was measured with the RADPROFILE task in IRAF. The halo of the star was suppressed in each frame after the median-filtered image was subtracted and all of the frames for each target were combined into the final image.

To detect faint sources, we used the median filtered images. We used the SExtractor program with a 3σ -detection threshold above the background to detect companion candidates. We excluded objects with PSF ellipticities larger than 0.25 or semiminor axes smaller than 1.3 pixels. As described below, all detected faint sources were located far from the bright star. To conserve the flux of the faint source, we measured the flux in the image without first subtracting the PSF of the central star. We measured the object's brightness by aperture photometry using the APPHOT task. Since the seeing was poor and some objects seemed to be extended, we used several aperture radii (Table 2). For V1171 Tau, due to the small separation between cc1 and cc2, we could not use an appropriate radius aperture. Instead, we made our photometric measurement using a small aperture (8 pixels) and then applied the aperture correction. We determined the amount of aperture correction by comparing a measurement of V1171 Tau/cc4 using the small aperture to a measurement made with an appropriately wide aperture (15 pixels).

For HD 23269, we measured the photometry of the companion candidate relative to the central star. In general, PSFs corrected by the AO system are often degraded, in particular by anisoplanatic elongation. This may cause an additional systematic uncertainty in the photometric results. We confirmed that the ellipticities of the PSFs were less than 0.15 for all candidates except extended objects. By measuring the objects with different aperture radii, we estimated that the systematic uncertainties in the photometry were about 0.2 mag.

3 RESULTS AND DISCUSSION

Ten faint sources were detected around seven dwarfs of the 11 dwarfs surveyed (Fig. 1 and Table 2). We assumed a completeness limit around 20 mag at the K-band, although this was not uniform throughout the survey. The number of background stars not associated with the Pleiades cluster was then estimated from the star-count model of the Galaxy (Jones et al. 1981), giving an average of 0.62 background stars within the limiting magnitude in the CIAO field of view $(22'' \times 22'')$, or seven for the entire survey. We assert that the detected number of faint sources is larger than expected from a random distribution, although the significance is at most at the 1σ -level. This prompted us to infer that some of the detected sources in our survey were not merely background stars, but actual faint objects located in the Pleiades cluster.

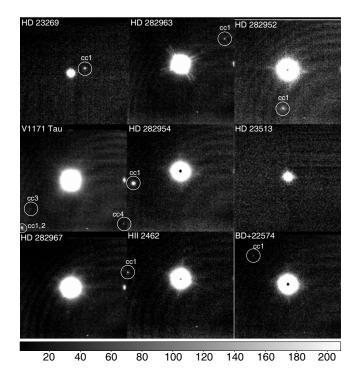


Fig. 1 K-band images of the observed objects. The central star PSFs are not suppressed in these images. The objects marked with "cc" are companion candidates. The other structures, aside from the central stars, are ghosts and hot pixels. The structures seen in all images with the same separations and position angles relative to the central star are identified as ghosts. The structures seen at the same pixels in all images are identified as hot pixels. The field of view for each is $20'' \times 20''$.

We estimated the detection limit for a point source by adding pseudo-PSFs to the raw data. We defined Gaussian PSFs with 12 to 22 mag at 1 mag intervals. Their FWHMs are the same as those of the faint sources in the image. We placed them between 0.25'' and 1.5'' with a 0.25'' interval, as well as between 2.0'' and 10.0'' with a 1.0'' interval from the central star. At each separation, the pseudo-PSFs are located at P.A. = -90.0° , -45.0° , 0.0° , and $+45.0^{\circ}$. When three or four PSFs at the same separation are identified by the SExtractor program, the object is classified as detected. The limiting magnitude is shown in Figure 2 as a function of separation from the central star. Beyond 1.25'' from the central star, the limiting magnitude is as deep as 20 mag at the K-band, corresponding

Name Separation (") Position angle ($^{\circ}$) H (mag) K (mag)Aperture (pix) Comment HD 23269/cc1 12.2 2.78 -69.2520 HD 282963/cc1 9.52 -58.3918.6 8 30 HD 282952/cc1 7.30 174.44 16.9 extended? 15 V1171 Tau/cc1 12.77 135.50 17.9 17.0 V1171 Tau/cc2 12.88 136.77 18.8 15 V1171 Tau/cc3 12.87 -127.7319.4 15 V1171 Tau/cc4 9.25 127.05 20.0 15 HD 282954/cc1 9.13 106.00 16.6 15 extended? 15 H II 2462/cc1 9.97 84.93 16.6 17.2 extended? BD+22574/cc1 8.44 51.82 18.8 15

Table 2 Companion Candidates

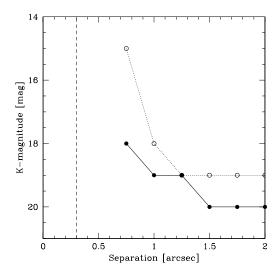


Fig. 2 Limiting magnitudes of the observation (filled circles: V1171 Tau; open circles: HD282954). The limiting magnitudes are estimated by adding pseudostars. This observation is, to date, the deepest search for extrasolar planets and brown dwarfs around young dwarfs in the Pleiades cluster.

to a $10\,M_{\rm J}$ planet with the same age as the Pleiades member. In the region within 1'' from the central star, detection sensitivity is severely restricted by the residual halo of the central star.

3.1 V1171 Tau

A K-band image of V1171 Tau is presented in the middle-left panel of Figure 1. Four point sources, whose K-band magnitudes are as faint as 20 mag, appear around the central star. If associated with the central star, these are very low-mass, or planetary-mass, companions.

V 1171 Tau/cc1 and cc2 seem to form a binary system with a separation of 0.304''. They were also detected in the $3.6\,\mu m$ and $4.5\,\mu m$ images of the Infrared Array Camera (IRAC) on the Spitzer Space Telescope, although both were not spatially resolved (Fig. 3). Their magnitudes are $15.8\pm0.6\,m ag$ and $15.6\pm0.9\,m ag$ at $3.6\,\mu m$ and $4.5\,\mu m$, respectively. The photometric results for both have unusually large uncertainties. The bright halo component of the central star as well as diffuse cirrus emission in the Pleiades cluster dominate the background around the candidates in both




Fig. 3 $3.6 \,\mu m$ Spitzer image of V1171 Tau. By subtracting a 180° rotated image, the flux of the bright central star is deeply suppressed. The companion candidates cc1 and cc2 are marked by a circle, but not spatially resolved. The field of view is $60'' \times 60''$.

wavelengths. The companions were not detected in the $5.8 \,\mu\text{m}$ and $8.0 \,\mu\text{m}$ images. Their combined K-band magnitude is 17.5 ± 0.2 mag and their combined H-band magnitude is $17.0 \,\text{mag}$. An X-ray source 1RXH J034628.8+245555 is coincident with the position of cc1 and cc2.

Figure 4 shows a K–[3.6]–[4.5] color–color diagram of cc1 and cc2. The reddening vector was derived using the extinction law of Indebetouw et al. (2005): $\frac{E_{K-3.6}}{E_{3.6-4.5}} = 4.3$ and $E_{3.6-4.5} = 0.011A_{\rm V}$. Colors of heavily reddened ($A_{\rm V} \sim 40\,{\rm mag}$) Class III objects and main-sequence stars matched those of the companion candidates. However, it is unlikely that a dense molecular cloud is associated with V1171 Tau, as $A_{\rm V}$ is very small toward the Pleiades cluster ($\sim 2\,{\rm mag}$; Cernis 1987). Thus, we rejected the possibility that the companion candidates are heavily reddened Class III objects or main-sequence stars.

To investigate the nature of these objects, we calculated the infrared photospheric colors of low-mass objects using synthesized spectra (Tsuji et al. 2004). We used models both with and without dust condensation for objects whose $\log g$ was 5.0. As seen in Figure 4, we found that no photospheric model spectra matched the observed infrared color. We also calculated infrared colors of blackbodies. The companion candidates have colors similar to a 1200 K blackbody. The expected H-K color of a 1200 K blackbody is 1.7 mag; however, the observed H-K color of the object was -0.5 mag.

The companion candidates are located close to the Class I objects in the color–color diagram. We expect that they are Class I objects surrounded by a circumstellar envelope, and that higher-temperature photospheric components dominate at wavelengths shorter than the K-band. We must also consider the possibility that cc1 and cc2 are background objects, although this is unlikely. Hempel et al. (2008) found extremely red galaxies whose colors are similar to those of the companion candidates in the K, [3.6], and [4.5] bands. Such galaxies often form (apparent) binaries.

A proper motion test can distinguish these two possibilities. We made this test by using the CIAO data taken in 2005 and the IRCS data taken in 2009 (Fig. 5). If these objects were young companions associated with V1171 Tau, their positions relative to V1171 Tau would not change during two obser-

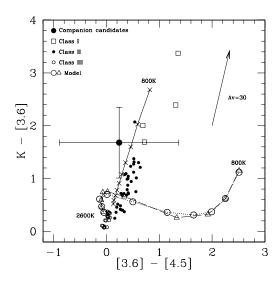


Fig. 4 Near-infrared color–color diagram of V1171 Tau/cc1+cc2 (*large filled circle*). The open circles and triangles represent the colors of low-effective temperature objects calculated from the synthesized spectra of the Cc50 model and the T18c50 model, respectively (Tsuji et al. 2004). The effective temperatures range from 800 K to 2600 K. The crosses indicate the colors of blackbodies in the same temperature range. The small open boxes, the small filled circles, and the open circles represent the colors of Class I, II, and III objects, respectively (Hartmann et al. 2005). An arrow marks the visual extinction.

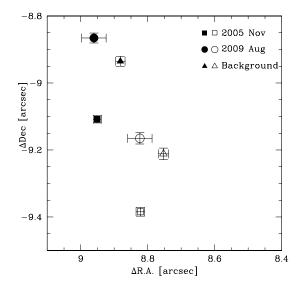


Fig. 5 Positions of V1171 Tau/cc1 and cc2 (*squares and circles*). Offset positions are shown with respect to V1171 Tau. The filled and open symbols indicate the positions of cc1 and cc2, respectively. The expected positions of background galaxies on 2009 August 15 are also shown (*triangles*).




Fig. 6 F606W HST image of HD 282952. The companion candidate is identified by a circle. The other structures, aside from the central star, are cosmic rays, diffraction patterns, and saturated pixels. The field of view is $20'' \times 20''$. The lower-right corner is not imaged.

vational epochs ($\Delta\alpha_1=+8.951'', \Delta\delta_1=-9.108''$ for cc1 and $\Delta\alpha_2=+8.822'', \Delta\delta_2=-9.385''$ for cc2). In contrast, if they were background objects, their relative positions would change. Since V1171 Tau has a proper motion of $(\mu_\alpha,\mu_\delta)=(+18.4\,\mathrm{mas}\,\mathrm{yr}^{-1},-46.2\,\mathrm{mas}\,\mathrm{yr}^{-1})$ (Naval Observatory Merged Astrometric Dataset catalog), the relative positions should change by -0.069'' in R.A. and +0.173'' in Dec. Thus, the expected relative positions were $\Delta\alpha_1=+8.882'', \Delta\delta_1=-8.935''$ for cc1 and $\Delta\alpha_2=+8.753'', \Delta\delta_2=-9.212''$ for cc2 with respect to the IRCS observations. The relative positions of the candidates measured in the IRCS data were $\Delta\alpha_1=+8.961'', \Delta\delta_1=-8.866''$ and $\Delta\alpha_2=+8.823'', \Delta\delta_2=-9.165''$. These positions were close to the positions predicted under the background object hypothesis. We concluded that these faint sources were background objects.

Finally, we did not detect the other faint sources in the Spitzer/IRAC images. Cc4 is listed in the Automated Plate Machine (APM) catalog, where its b- and r-band magnitudes are given as 21.13 mag and 19.15 mag, respectively. Tanner et al. (2007) reported a visual companion of V 1171 Tau with a separation of 12.7" and a position angle (PA) of 45.0°, whose K-band magnitude was 16.0 mag. We did not detect such a point source, although it should be within the CIAO field of view.

3.2 HD 282952

The top-right panel of Figure 1 shows the K-band image of HD 282952. One faint source (HD 282952/cc1) was detected, at a separation and PA from the central star of 7.30'' and 174.44° , respectively. This faint source seemed to be extended; its FWHM was 0.3''. HD 282952 was also observed by the Hubble Space Telescope (HST) in 1999 with the F606 filter (Fig. 6). The V-band magnitude of the faint source was $23.2 \, \text{mag}$. Its separation and PA at that time were 7.72'' and 173.55° , respectively. If the faint source is physically associated with HD 282952, both objects must share a common proper motion because the orbital motion of the assumed companion would be negligibly small in a system with a large semimajor axis. Thus, a real companion should show no change in

separation and PA between the epochs of the HST and Subaru observations. If the faint source is a background object, the separation and PA should vary as a result of the proper motion of the central star. The proper motion of the central star is $(\mu_{\alpha}, \mu_{\delta}) = (+18.5 \, \mathrm{mas \ yr^{-1}}, -48.5 \, \mathrm{mas \ yr^{-1}})$ (Naval Observatory Merged Astrometric Dataset catalog). With these values, we estimated that the separation and PA should be 7.38" and 174.22° at the time of the CIAO observation, if the faint source was indeed a background object. As described above, the separation and PA at the CIAO observation were 7.30" and 174.44°, in relative agreement with the background object assumption. We concluded that HD 282952/cc1 is not a faint companion, but a distant background object. However, we note that the heavy saturation of HD 282952 itself in the HST image may degrade the measurement accuracy of the faint-source separation and PA.

3.3 HD 23269

The K-band image of HD 23269 is shown in the top-left panel of Figure 1. Due to inclement weather conditions, wavefront compensation by the AO was poor; the FWHM of the PSF was 0.3''. We did not use an occulting mask for this target. A relatively bright companion candidate was detected 2.78'' west of the central star. Photometry relative to the central star indicated the magnitude of the companion candidate was 12.19 mag. If this object is associated with the Pleiades cluster, its absolute magnitude is 6.87 mag at the K-band, corresponding to $0.3\,M_\odot$ and an effective temperature of $3400\,\mathrm{K}$ at an age of $115\,\mathrm{Myr}$ (Baraffe et al. 2003).

Kaehler (1999) searched for binaries in the Pleiades cluster using photometric excess. They reported a 0.03 mag excess at the V-band for HD 23269, though this excess is well within the photometric uncertainty. We believe that the contribution of the candidate to the total V-band magnitude is very small, since the magnitude difference between the central star and the candidate is 3.68 mag, a luminosity ratio of about 30. Thus, this discovery of a companion candidate does not contradict the photometric results of Kaehler (1999). We could not find the candidate in 2MASS images, due to their rather poor resolution.

4 CONCLUSIONS

A near-infrared coronagraphic survey of the Pleiades cluster revealed ten faint point sources around seven dwarfs, whose magnitudes were as faint as 20 mag in the K-band. A pair of companion candidates around V 1171 Tau exhibited an infrared excess, but the proper-motion measurements indicated that both objects were distant galaxies. HD 282952 and its faint companion candidate also do not share common proper motions, suggesting that they are not physically associated with each other.

Acknowledgements We are grateful to S. Harasawa for the observations. This work is partly supported by "The 21st Century COE program: The Origin and Evolution of Planetary Systems" of the Ministry of Education, Culture, Sports, Science and Technology (MEXT), Japan. Y. I. is supported by a Grant-in-Aid for Scientific Research No. 16740256.

References

Baraffe, I., et al. 2003, A&A, 402, 701
Basri, G., Marcy, G. W., & Graham, J. R. 1996, ApJ, 458, 600
Bouvier, J., et al. 1997, A&A, 323, 139
Cernis, K. 1987, Ap&SS, 133, 355
Chauvin, G., et al. 2005a, A&A, 438, L25
Chauvin, G., et al. 2005b, A&A, 438, L29
Deacon, N., & Hambl, N. 2004, A&A, 416, 125
Hawarden, T. G., et al. 2001, MNRAS, 325, 563

Hempel, A., et al. 2008, A&A, 477, 55 Holman, M. J., & Wiegert, P. A. 1999, AJ, 117, 621 Indebetouw, R. et al. 2005, ApJ, 619, 931 Itoh, Y., et al. 2005, ApJ, 620, 984 Jones, T. J., et al. 1981, MNRAS, 197, 413 Kaehler, H. 1999, A&A, 346, 67 Kalas, P., et al. 2008, Sci., 322, 1345 Lafrenière, D., et al. 2008, ApJ, 689, L153 Luhman, K. L., et al. 2006, ApJ, 649, 894 Marois, Ch., et al. 2008, Sci., 322, 1348 Mermilliod, J. C., et al. 1992, A&A, 265, 513 Murakawa, K., et al. 2004, PASJ, 56, 509 Neuhäuser, R., et al. 2005, A&A, 435, L13 Schilbach, E., et al. 1995, A&A, 299, 696 Takami, H., et al. 2004, PASJ, 56, 225 Tamura, M., et al. 2000, Proc. SPIE, 4008, 1153 Tanner, A., et al. 2007, PASP, 119, 747

Tsuji, T., Nakajima, T., & Yanagisawa, K. 2004, ApJ, 607, 511